Transducers CATALOG

For Nondestructive Ultrasonic Testing

NOTEC R



SN: 12100

Ultrasound is our Strength.





SONOTEC GmbH Nauendorfer Str. 2 06112 Halle (Saale)

sonotec@sonotec.de www.sonotec.eu







SONOSCAN Transducers	
for Nondestructive Ultrasonic Testing	6
Test Equipment from the Ultrasound Specialist	6
High Quality 'Made in Germany'	8
Transducer Parameters	9
SONOSCAN Straight Beam Transducers According to European Standard	11
Pulse Echo Transducer with wear-resistant protective layer	12
Pulse Echo Transducer with changeable delay line	13
Pulse Echo Transducer with protective membrane	14
Dual Element Transducers	15
Coupling Membranes for Straight Beam Transducers	16
SONOSCAN Angle Beam Transducers According to European Standard	17
WS type (8 mm x 9 mm)	19
WM type (14 mm x 14 mm)	20
WL type (20 mm x 22 mm)	21
Replacement Soles for Angle Beam Transducers	21



SONOSCAN Quick Change Transducers	
With Angle Wedges	22
QS type (Ø 1/4")	23
QM type (Ø 3/8")	24
QL type (Ø 1/2")	24
Angle Wedges for Quick Change Transducers	25
SONOSCAN AWS Transducers	26
RS type (0.63" x 0.63")	27
RM type (0.63" x 0.75")	28
RL type (0.75" x 0.75")	28
Angle Wedges for AWS Transducers	29
SONO-ID Transducers	20
for SONOWALL 70 and SONO FD-1	30
Pulse Echo Transducer	31
Dual Element Transducers	32



Wall Thickness Transducers for SONOWALL 50	33
SONOSCAN Immersion Transducers	34
IW type – Broadband Transducer	35
IK type – Broadbband Transducer with Composite Transducer	36
Special-purpose transducers	37
Accessories	39
Transducer Cables	40
Calibration Blocks	41
Couplant	42

SONOSCAN Transducers for Nondestructive Ultrasonic Testing

Test Equipment from the Ultrasound Specialist

SONOTEC was founded in the beginning of 1991 by the physicists Dr. Santer zur Horst-Meyer and Hans-Joachim Münch and has been owner-managed since then. With currently more than 170 employees, today we are a growing technology company established on the market as a provider of specific solutions using ultrasonic measurement technologies.

Ultrasound is our Strength.

More than 25 years of experience in the development, production and worldwide distribution of innovative ultrasonic solutions - our philosophy of strong customer orientation and an open corporate culture are the secrets of our success.

You don't find the required product or suitable accessories on the following pages? Contact us!



Manuel Lucas Business Unit Director ZfP

+49 173 / 1697009 m.lucas@sonotec.de



Fritz Busch International Sales Manager

+49 173 / 3629095 f.busch@sonotec.de



Krystian Rostkowski Application Manager ZfP

+49 162 / 2607791 k.rostkowski@sonotec.de

SONOSCAN Transducers Quality 'Made in Germany'

Highly flexible Material Testing Devices

Experienced material testers have supervised the development of SONOTEC flaw detectors and transducers focusing on **simple operation procedures and high sensitivity** while simultaneously providing a robust design. The SONOSCREEN ST10 can be used for all conventional ultrasonic tests such as weld inspections, wall thickness measurements and the detection of discontinuities, which includes invisible cracks, inclusions, voids and other discontinuities in metals, plastics, ceramics and composites.

High-precision Wall Thickness Measuring Devices

Wall thickness measurement as part of nondestructive testing is one of the most common uses of ultrasonic technologies. In addition to the classic measurement of wall thickness as part of **quality control**, our precise wall thickness measurement devices can also be used to detect damage caused by **erosion and corrosion** on, for example, ships, storage tanks, pipelines and cranes. We have a variety of versions of our devices for all types of applications as well as stationary solutions.

Automated Air-Coupled Ultrasonic Inspection Systems

Compared to conventional contact non-destructive testing methods the advantage of air-coupling is that the inspection can be performed **100 % contact free**. Accordingly, this innovative testing method is suited especially for the **inspection of modern composite materials** as they are used in several industries such as automotive, aerospace, ship building, machine building and sports and leisure goods. The applications and structures are highly diverse and are being developed further constantly.

In addition to standard products, we also manufacture customized solutions.

SONOSCAN Transducers Made in Germany.

Our insistence on quality

Our ergonomically designed, in manufactory work individually produced transducers are used for locating objects accurately as well as for safe evaluation of material defects and discontinuities within components and test objects. The evaluation of such flaws is made on the basis of reflected ultrasound using the maximum of this echo signal. Decisive for extraordinary acoustic properties of the transducer are the characteristics of the transducer.

With a strong R&D department and an own production for piezo-composites we are able to offer efficient transducers as well as implement variable solutions fast and flexible.

At SONOTEC you receive high quality - Made in Germany.

Transducers are characterized by technical specifications like nominal frequency, bandwidth, and the diameter of transducer. However, only the long-term stability of these parameters is a sign for the reliability and quality of our transducers. Additional requirements are set in specific applications by environmental conditions such as temperature, pressure, and resistance to media.

To make sure that the various transducers cope with the particular measuring tasks, all technical data of the SONOSCAN transducers is specified in very close tolerance limits.

In order to ensure a high quality every transducer manufactured at SONOTEC has to pass a strict quality control. In this test it is checked if the measuring values of the transducer lie in the close tolerance range of our acceptance inspection. The evaluation of measuring data enables us to restrict our tolerance range to a smaller extent. So, we can steadily increase the precision of our transducers and create more accurate products for our customers.

SONOSCAN Transducers for Nondestructive Ultrasonic Testing

Transducer Parameters

Size of Transducer	Describes the dimensions (diameter or length x width) of the ultrasound generating element, i.e., piezo-ceramic or piezo-composite material. The dimensions of the active element have a significant impact on the shape of the emitted sound field.		
	Is the arithmetic mean of the cut-off frequency:		
Center Frequency f_0	$f_0 = \frac{f_u + f_1}{2}$		
	Within the frequency spectrum of an echo, the upper and lower cut-off frequencies are determined at -6 dB compared to the largest amplitude.		
Bandwith	Describes the range of frequencies in an echo spectrum that shows a maximum amplitude deviation of up to 6 dB from the center frequency. A transducer with a broad bandwidth can generate shorter ultrasonic pulses. As the lower frequencies of the pulse are less attenuated than the center frequency, resolution and penetration can be improved with higher bandwidths.		

SONOSCAN Transducers for Nondestructive Ultrasonic Testing

Focus

Transducers can be focused with acoustic lenses in order to identify even small reflectors with a higher sensitivity. The focal length refers to the distance of a reflector to the transducer which generates the highest possible echo amplitude. Focusing is only possible within the near field of a transducer. Flat transducers have a natural focus which is defined by the transducer size and its frequency as well as diffraction effects and interferences.



The ergonomic straight beam transducers of the SONOSCAN series for Nondestructive Testing comply with the European Standard DIN EN 12668-2. They are used to check metals, plastics and ceramic materials for discontinuities, such as cracks, inclusions, blowholes and other material flaws. The pulse echo and dual element transducers 'Made in Germany' are powerful, robust ultrasonic transducers, which are compatible to the new ultrasonic devices SONOSCREEN ST10 and SONOWALL70 developed by SONOTEC as well, and common mobile ultrasonic test equipment.

We offer our precise ultrasonic transducers with different frequencies and transducer sizes. Choose the most suitable transducer for your application, depending on material characteristics, thickness and geometry of the work piece.

Applications

- Straight beam flaw detection and wall thickness measurement on metals, plastics and ceramic materials
- Inspection of pipes, plates, billets, castings and forgings
- Testing of pipes and bars
- Detection of delaminations

Advantages

- Excellent acoustic characteristics
- Unique ergonomics and fatigue-proof, handy usage
- Suitable for DGS evaluation



General Transducer Data

Operating temperature:			
Transducer material:			
Casing material:			
Standard:			

-20 °C to +60 °C Piezoceramics Stainless steel, plastics EN 12668-2:2009

Pulse Echo Transducer with wear-resistant

protective layer

SONOSCAN HS

Element size: Contact face : Protective layer: Connector: Ø 10 mm Ø 14 mm Aluminum oxide LEMO 00



Transducer type	Center frequency	Order number
HS4 EN	4 MHz	100 02 0007

Pulse Echo Transducer with changeable delay line

SONOSCAN PXS

Element size:Ø 6 mmContact face:Ø 8 mmThread:UNEF 3/8-32Connector:Microdot



Transducer type	Center frequency	Order number
PXS10 EN	10 MHz	100 02 0308
PXS10 EN Set incl. 10 mm delay line, conical	10 MHz	700 01 0321

Pulse Echo Transducer with Protective Membrane

SONOSCAN PS

Element size: Contact face: Protective membrane: Connector: Ø 10 mm Ø 14 mm Vulkollan® LEMO 00



Transducer type	Center frequency	Order number
PS2 EN	2 MHz	100 02 0004
PS4 EN	4 MHz	100 02 0005

Pulse Echo Transducer with Protective Membrane

SONOSCAN PL

Element size: Contact face: Protective membrane: Anschluss: Ø 24 mm Ø 29 mm Vulkollan® LEMO 1S



Transducer type	Center frequency	Order number
PL1 EN	1 MHz	100 02 0001
PL2 EN	2 MHz	100 02 0002
PL4 EN	4 MHz	100 02 0003

Dual Element Transducers

SONOSCAN TXS

Contact face: Delay material: Connector:

Ø 8 mm Plastics fixed cable with 2 x LEMO 00



Transducer type	Center frequency	Element size	Order number
TXS7.5 EN	7.5 MHz	Ø 5/2 mm	100 02 0032

SONOSCAN TS

Contact face:	TS4 EN Ø 17 mm
	TS2 EN Ø 17 mm
	TS5 EN Ø 12 mm
Delay material:	Plastics
Connector:	Dual LEMO 00



Transducer type	Center frequency	Element size	Order number
TS2 EN	2 MHz	Ø 11/2 mm	100 02 0010
TS4 EN	4 MHz	3.5 mm x 10 mm	100 02 0011
TS5 EN	5 MHz	Ø 9/2 mm	100 02 0305

Dual Element Transducers

SONOSCAN TL

Contact face: Delay material: Connectors: Ø 29 mm Plastics Dual LEMO 00



Transducer type	Center frequency	Element size	Order number
TL2 EN	2 MHz	7 mm x 18 mm	100 02 0008
TL4 EN	4 MHz	6 mm x 20 mm	100 02 0009

Coupling Membranes for Straight Beam Transducers

Scope of delivery: 10 pieces
Material: Vulkollan®Transducer
typeOrder number
of the numberØ in mm
of the numberPS400 01 00986PL400 01 009913
400 01 010019



The SONOSCAN series angle beam transducers for Nondestructive Testing detect even smallest discontinuities and quality failures such as cracks, incomplete fusions, blowholes or inclusions. All SONOSCAN transducers are compatible with the new flaw detector SONOSCREEN ST10, developed by SONOTEC as well, and other common ultrasonic testing equipment.

During the testing process, the transducer transmits ultrasonic waves through an integrated wedge into the test object. Typical incident angles are 45°, 60° and 70°. There exist several construction types and sizes for various applications. By individual grinding, the transducers can be adapted to differently curved surfaces.

Due to the high quality of the angle beam transducers, the EN 12668-2 Standard can easily be achieved. Their unique and ergonomic design allows comfortable and fatigue-proof testing.

The high precision SONOSCAN transducers are manufactured in three different construction types. They can be selected according to their angle, frequency, transducer size and environmental conditions. In addition to standard transducers, customer specific solutions can be realized.

Advantages

- Excellent acoustic characteristics
- Unique ergonomics and fatigue-proof, handy usage
- Realization of customized solutions possible

General Transducer Data

Operating temperature: Transducer material: Casing material: Delay line material: Label:	0 °C to +60 °C Piezoceramics Anodized aluminum Polystyrene Transducer type, frequency (color coded), angle of incidence, Element size, serial number
Color code:	Yellow - 2 MHz, Blue - 4 MHz
Standard:	EN 12668-2:2009



WS type (8 mm x 9 mm)

70°

SONOSCAN WS

Element size: Contact face: Connector: Dimensions W x H x D:

WS 70-4

8 mm x 9 mm 24 mm x 15.5 mm LEMO 00 24 mm x 25.5 mm x 15.5 mm



100 01 0175

Transducer type	Angle of incidence in steel	Center frequency	Order number
WS 45-2	45°	2 MHz	100 01 0170
WS 60-2	60°	2 MHz	100 01 0171
WS 70-2	70°	2 MHz	100 01 0172
Transducer type	Angle of incidence in steel	Center frequency	Order number
	•	Center frequency 4 MHz	Order number 100 01 0173

4 MHz



WM type (14 mm x 14 mm)

SONOSCAN WM

Element size: Contact face: Connector: Dimensions W x H x D: 14 mm x 14 mm 37 mm x 20 mm LEMO 00 37 mm x 35 mm x 20 mm



Transducer type	Angle of incidence in steel	Center frequency	Order number
WM 45-2	45°	2 MHz	100 02 0012
WM 60-2	60°	2 MHz	100 02 0013
WM 70-2	70°	2 MHz	100 02 0014



WL type (20 mm x 22 mm)

SONOSCAN WL

Element size: Contact face: Connector:

20 mm x 22 mm 54 mm x 32 mm LEMO 1S Dimensions W x H x D: 54 mm x 52 mm x 32 mm



Transducer type	Angle of incidence in steel	Center frequency	Order number
WL 45-2	45°	2 MHz	100 01 0176
WL 60-2	60°	2 MHz	100 01 0177
WL 70-2	70°	2 MHz	100 01 0178



Replacement Soles for Angle Beam Transducers

Scope of delivery: 5 pieces Thickness: 3 mm Material: Plastics

Transducer type	Order number
WS	500 01 0062
WM	500 01 0063
WL	500 01 0064



In addition to the angle beam transducers according to European Standards, we offer Quick Change transducers with interchangeable wedges for weld seam testing in all common sizes and frequencies especially for the American market. Suitable wedges you can find on page 25.

The transducers are manufactured by ourselves according to specific requirements of the ASTM E1065 defined by the American Welding Society. Instead of regular ceramics are used highly sensitive piezo-composites for the SONOSCAN transducer series, manufactured in our own in-house production. An innovative manufacturing technology for the protective layer also helps to ensure advantageous acoustic features such as high sensitivity and low noise.

The SONOTEC angle wedges as well as all common wedges can be mounted easily at the transducer with the customary screw thread and can be changed quickly, if different frequencies or angles are necessary to perform an adequate evaluation of defects. Quick Change transducers are used anywhere where the access to the test object is limited. In addition, the fairly small, circular transducers offer a better failure resolution.



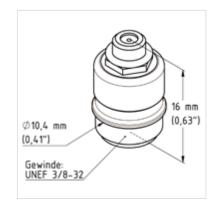
General Transducer Data

Transducer material: Casing material: Label:	Piezocomposite Stainless steel, plastics Transducer type, frequenzy (color coded), transducer dimension, serial number
Farbcodierung: Connector:	Yellow - 2.25 MHz, Green - 5 MHz Microdot
Standard:	ASTM E1065

QS type (Ø 1/4")

SONOSCAN QSC

Element size: Contact face: Thread: Ø 1/4" (6.4 mm) Ø 0.41" (10.4 mm) UNEF 3/8-32

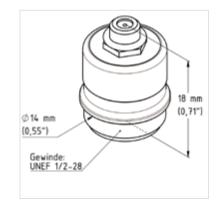


Transducer type	Center frequency	Order number
QSC 2.25	2.25 MHz	100 02 0023
QSC 5	5 MHz	100 02 0026

QM type (Ø 3/8")

SONOSCAN QMC

Element size: Contact face: Thread: Ø 3/8" (9.5 mm) Ø 0.55" (14 mm) UNEF 1/2-28

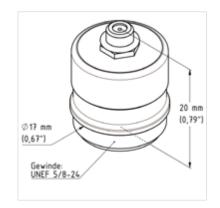


Transducer type	Center frequency	Order number
QMC 2.25	2.25 MHz	100 02 0022
QMC 5	5 MHz	100 02 0025

QL type (Ø 1/2")

SONOSCAN QLC

Elementgröße: Aufsatzfläche: Gewinde: Ø 1/2" (12.7 mm) Ø 0.67" (17 mm) UNEF 5/8-24



Transducer type	Center frequency	Order number
QLC 2.25	2.25 MHz	100 02 0021
QLC 5	5 MHz	100 02 0024

Angle Wedges for Quick Change Transducers

Transducer type	Transducer size	Thread	Angle	Order number
QSC	Ø 1/4" (6.4 mm)	UNEF 3/8-32	45°	500 01 0078
			60°	500 01 0079
			70°	500 01 0080
QMC	Ø 3/8" (9.5 mm)	UNEF 1/2-28	45°	500 01 0081
			60°	500 01 0082
			70°	500 01 0083
QLC	Ø 1/2" (12.7 mm)	UNEF 5/8-24	45°	500 01 0084
			60°	500 01 0085
			70°	500 01 0086



SONOSCAN AWS Transducers

In addition to the angle beam transducers according to European Standards and Quick Change transducers, we offer AWS transducers with interchangeable wedges for weld seam testing in all common sizes and frequencies especially for the American market.

Suitable wedges (serrated and snail wedges) you can find on page 29.

The transducers are manufactured by ourselves according to specific requirements of the ASTM E1065 defined by the American Welding Society. Instead of regular ceramics are used highly sensitive piezo-composites for the SONOSCAN transducer series, manufactured in our own in-house production. An innovative manufacturing technology for the protective layer also helps to ensure advantageous acoustic features such as high sensitivity and low noise.

The robust transducers with BNC connector allow a fast scanning over comparatively large areas with high precision and repeatability. Via the mounting screws can be attached the SONOTEC angle wedges as well as common angle wedges.

Thanks to the different types of wedges various material tests can be performed.

SONOSCAN AWS Transducers

General Transducer Data

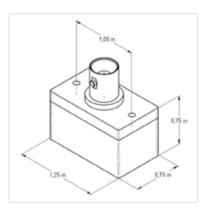
Transducer material: Casing material: Label: Connector: Thread: Standard:	Piezo composite Stainless steel, plastics Transducer type, Element size, serial number BNC UNF 4-40 ASTM E1065	
--	---	--

RS type (0.63" x 0.63")

SONOSCAN RSC

Element size:	
Contact face:	

0.63" x 0.63" (16 mm x 16 mm) 1.25" x 0.73" (31,8 mm x 18,5 mm)



Transducer type	Center frequency	Order number
RSC 2.25	2.25 MHz	100 02 0300

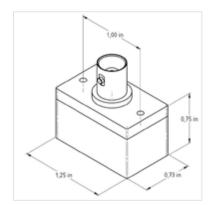
SONOSCAN AWS Transducers

RM type (0.63" x 0.75")

SONOSCAN RMC

Contact face:

Element size: 0.63" x 0.75" (16 mm x 19 mm) 1.25" x 0.73" (31.3 mm x 18.5 mm)



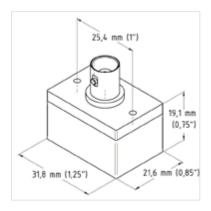
Transducer type	Center frequency	Order number
RMC 2.25	2.25 MHz	100 02 0028

RL type (0.75" x 0.75")

SONOSCAN RLC

Element size: Contact face:

0.75" x 0.75" (19 mm x 19 mm) 1.25" x 0.85" (31.8 mm x 21.6 mm)



Transducer type	Center frequency	Order number
RLC 2.25	2.25 MHz	100 02 0029

Angle Wedges for AWS Transducers

Thread:	UNF 4-40
Transducer types:	RSC, 0.63" x 0.63" (16 mm x 16 mm)
	RMC, 0.63" x 0.75" (16 mm x 19 mm)
	RLC, 0.75" x 0.75" (19 mm x 19 mm)
Material:	PMMA

Angle wedge	Angle	Order number
AWS serrated wedge	45°	500 01 0087
	60°	500 01 0088
	70°	500 01 0089
AWS snail wedge	45°	500 01 0090
	60°	500 01 0091
	70°	500 01 0092





SONO-ID Transducers for SONOWALL 70 and SONO FD-1

Intelligent and wireless transducer recognition

The SONOWALL 70 is the first gage in the market with intelligent transducer recognition. The wireless recognitions allows a quick transducer setup for testing. In addition the extended transducer management enables transducer-specific information, such as DAC-curves, delay lines and serial numbers, to be saved directly in the transducer.

Thanks to the different sizes various material tests can be performed.



SONO-ID Transducers for SONOWALL 70 and SONO FD-1

Pulse Echo Transducers

SONOSCAN PXSi Fingertip Transducer

Element size: Contact face: Connector:

Ø 6 mm Ø 8 mm Microdot



Transducer type	Center frequency	Order number
PXS10i EN	10 MHz	100 02 0309
PXS10i EN Set incl. 10 mm delay line, conical	10 MHz	700 01 0320

SONOSCAN PSi

Element size:	Ø 10 mm
Contact face:	Ø 14 mm
Protective layer:	Vulkollan®
Connector:	LEMO 00



Transducer type	Center frequency	Order number
PS2i EN	2 MHz	100 02 0307
PS5i EN	5 MHz	100 02 0322

SONO-ID Transducers for SONOWALL 70 and SONO FD-1

Dual Element Transducers

SONOSCAN TXSi Fingertip Transducer

Contact face: Delay material: Connector: Ø 8 mm Plastics fixed cable with 2 x LEMO 00



Transducer type	Center frequency	Element size	Order number
TXS7.5i EN	7.5 MHz	Ø 5 / 2 mm	100 02 0031

SONOSCAN TSi

Contact face:	TS2i EN Ø 17 mm
	TS5i EN Ø 12 mm
Delay material	Polystyrene
Connector:	Dual LEMO 00



Transducer type	Center frequency	Element size	Order number
TS2i EN	2 MHz	Ø 11/2 mm	100 02 0311
TS5i EN	5 MHz	Ø 9/2 mm	100 02 0306

Wall Thickness Transducers for SONOWALL 50

Perfect for bended pipe surfaces

SW5-22 with integrated bearing

Dimensions : Temperature Range: Protection type: Ø 32 mm, 60 mm - 10°C to + 50 °C IP67



Transducer type	Center frequency	Measuring range in steel	Order number
SW5-22	5 MHz	0.6 250 mm	100 01 0213

Perfect for plastics and composites

SW2-23

Temperature range: Connector: - 20°C to + 60 °C Dual Lemo 00 plug connector



Transducer type	Center frequency	Measuring range	Order number
SW2-23	2 MHz	up to 6 mm	100 01 0308

others

Transducer type	Center frequency	Measuring range	Order number
SW2-21	2 MHz	6 400 mm	100 01 0255
SW5-21	5 MHz	0.6 250 mm	100 01 0194

SONOSCAN Immersion Transducers

Immersion transducers are used for semi- or fully-automatic testing of serial and mass production over a water stand-off distance.

The test object is checked for smallest defects or defective fabrics with maximum repeatability of the testing results. Thus, defects in soldered junctions, welding faults or cracks and pinholes in metal parts can be identified reliably.

Most testings are conducted in water-filled immersion tanks. Thereby the test object is completely immersed. To check the object, it is either firmly clamped and scanned by the transducer or it is uniformly moved on coordinates passing the transducer. Larger test objects, which cannot be immersed completely, are clamped into special attachments. The transducer is either connected from the bottom through a waterfilled reservoir or through a free water jet.

The emitted ultrasonic impulses are transmitted through the water into the test object. The signals are reflected by inhomogeneities and interfaces of the object. Therefore, the immersion analysis provides constant connection conditions and accurately repeatable testing results.

Properties

- Complete waterproof construction
- Robust stainless steel housing
- Extremely high detection sensitivity for smallest inhomogeneities with high-frequency Transducers



SONOSCAN Immersion Transducers

General Transducer Data

Casing material: Label: Connector:	Stainless steel Transducer type, serial number LEMO HVR 03	
Bandwidth (-6 dB): Storage temperature: Operating temperature: Operating pressure: Medium resistance:	approx. 80 % -20 to + 60 °C +10 to +40 °C 0.2 to 1 bar Water	

IW type – Broadband Transducer

SONOSCAN IW-10-6

Center frequency: Element size: Contact face: Transducer material:

10 MHz Ø 6 mm Ø 9.5 mm Piezoceramics

Order number:

100 01 0130



Further types on request.

SONOSCAN Immersion Transducers

IK type Broadband Transducer with Composite Transducer

SONOSCAN IK

Transducer material:

Piezocomposite

Contact faces:

IK 1-20	Ø 24 mm
IK 2-20	Ø 24 mm
IK 5-6	Ø 9.5 mm
IK 5-10	Ø 13 mm



Transducer type	Center frequency	Element size	Order number
IK 1-20	1 MHz	Ø 20 mm	100 01 0161
IK 2-20	2 MHz	Ø 20 mm	100 01 0163
IK 5-6	5 MHz	Ø6mm	100 01 0162
IK 5-10	5 MHz	Ø 10 mm	100 01 0195

Special-purpose transducers


RAIL TESTING



Particularly rugged design High vibration and shock resistance Ideal for outdoor use Suitable for use with replacement soles Center frequencies from 2 to 5 MHz DIN EN 12668-2 / DIN EN ISO 22232-2

SHEET METAL INSPECTION

Center frequencies from 4 to 5 MHz For plates more than 350 mm Ultra-high sensitivity Excellent repeatability of the acoustical characteristics Excellent signal-to-noise ratio Minimal crosstalk





TESTING OF TUBES AND BARS

Center frequencies from 2 to 10 MHz DIN EN 12668-2 Line or point focus Stable 24 | 7 operation Long duration





Special-purpose transducers

TESTING OF NUCLEAR POWER PLANTS



Phased-array probes with center frequencies from 2 to 10 MHz | Up to 128 elements possible Various housing options (connection | delay line | beam angle | ...) High sensitivity | High uniformity of acoustical characteristics in series | Minimal crosstalk

PIPELINE INSPECTION WITH PIGS

Center frequencies from 2 to 10 MHz Chemically high resistant epoxy resin Extended temperature range -20°C to +80°C High pressure resistance up to 350 bar High uniformity of acoustical characteristics in series





TESTING OF EXTRUDED PLASTIC TUBES

High sensitivities for testing thick-walled tubes High frequencies | short sound pulses for testing thin-walled tubes Center frequencies from 1 to 10 MHz Stable 24 | 7 operation in water Long duration Low operation costs





In addition to our ultrasonic flaw detectors and transducers we offer extensive accessories for different applications. On the following pages we offer common articles and consumables:

- Transducer cables with various connectors
- Selection of calibration blocks with certificates
- Couplant



Transducer cables

Length: approx. 6.56 ft (2 m)			
Transducer type	Connectors	Order number	
	LEMO 00 – LEMO 00	800 01 0035	
Straight or angle beam Transducers	LEMO 00 – LEMO 1S	800 01 0036	
	LEMO 1S – LEMO 1S	800 01 0037	
	2x LEMO 00 - 2 x LEMO 00	800 01 0043	
T/R Transducers dual	Dual LEMO 00 - 2 x LEMO 1S	800 01 0030	
	Dual LEMO 00 – 2 x LEMO 00	800 01 0034	
AVA/C Tranaducara	BNC – LEMO 00	800 01 0047	
AWS Transducers	BNC – LEMO 1S	800 01 0056	
	LEMO 1S – Microdot	800 01 0046	
Quick Change Pulse Echo Transducers	LEMO 00 – Microdot	800 01 0048	
	Microdot – BNC	800 01 0059	
Immersion Transducers	LEMO FVN03 – LEMO 1S	800 01 0024	

Further cable types on request.



Calibration blocks

Calibration block K1 / V1 Kit incl. case & certificate

Order number: 700 01 0341

Calibration block K2 / V2 Kit incl. case & certificate

Order number: 700 01 0342

Step block with certificate

Step block, steel (metrical) Steps: 2,5 mm / 5 mm / 7,5 mm / 10 mm / 12,5 mm Order number: 500 01 0045

Step block, steel (inch) Steps: 0.100"-0.500" Order number: 500 01 0124

Step block, aluminum (metrical) Order number: 500 01 0125

Box for step block Order number: 500 01 0126







Couplant

Oil Couplant

Amount: 100 ml Order number: 500 01 0032

Water-based Gel Couplant

Amount: 250 ml Order number: 500 01 0061



Notes

© SONOTEC GmbH Nauendorfer Str. 2 06112 Halle (Saale)

Subject to change without notification! All rights reserved. Revision: 4.1; Date: 2019-04-15

Transducer CATALOG

For Nondestructive Ultrasonic Testing

© SONOTEC GmbH Nauendorfer Str. 2, 06112 Halle (Saale) www.sonotec.eu

