


BIKE platform

Ultra mobile inspection robot



inspection-robotics.com



BIKE platform

One of the main advantages of mobile robots is their ability to reach locations inaccessible by human because of size constraints, temperature, immersion in liquids or safety reasons. Certified and experienced engineers today enter confined spaces and "look" at the predefined locations to take pictures for reporting. This is the state of the art procedure. Beside very expensive organizational issues such as watchmen and ventilation, this procedure is very dangerous for the experts. New robotic

and sensor technology can provide solutions to reduce costs and risk of such procedures.

In this framework, the BIKE inspection robot has been developed. The BIKE platform is a magnetic wheeled robot capable of inspecting power plant facilities and multiple applications in the oil&gas industry, such as vessel or pipe inspection.

The innovative locomotion concept allows climbing obstacles such as stairs and

90 degree corners (convex & concave). With integrated navigation cameras and 3-dimensional position sensors the operator gets precise information about the robots position even in complex environments. Multiple additional modules, such as Ultrasonic probes or borescope holders are available to extend the function of the robot and open new ways for inspection without human entry in confined space.

Ultramobile Robotic Platform

With the BIKE platform GE Inspection Robotics has realized a truly ultra-mobile inspection platform. Where existing inspection crawlers are reaching their limits in terms of accessibility and maneuverability the BIKE platform is just beginning to perform.

In the power generation market the platform is used for the inspection of gas turbines or hydro power stations by carrying videoscope probes. Other applications are visual inspection of pipes, exhausts, pressure tanks or heat exchangers.

In the oil & gas market the main tasks are visual pressure vessel and pipe

inspections. By installing the Ultrasonic probe module the platform turns into a proper thickness measurement gauge which can even perform line scans.

At a glance

- The BIKE platform is a lightweight (10kg) ultra-mobile robotic platform.
- Can be deployed through a 10" manway
- Capable of passing convex and concave corners of up to 90 degrees (steps, obstacles, flanges, ...).
- Fully remote controlled and equipped with navigation aids (front & rear view cameras and 3D pose view.
- Payload of 10kg, can be equipped with NDT sensors (Ultrasonic / Phased Array, Eddy Current) and/or Pan-Tilt inspection camera

Robotic **Evolution**

The development of the BIKE platform was kicked off at the Swiss Federal Institute of Technology (ETH Zurich) as an industry research project. Inspection Robotics took over the patented locomotive design and developed it further for field service applications. During this industrialization

phase the concept changed from a the original two wheeled BIKE platform with small lifter wheels to an AWD four wheeled robot. This gives the platform more stability and payload to cover additional applications in the power generation and oil & gas industry. The development

process to the system today took 10 years. Furthermore, multiple patents could be filed and are used in other Inspection Robotics systems.



Passing obstacles

One engineering masterpiece of the BIKE platform is its ability to overcome obstacles and maneuver in complex environments. The four-wheeled robot can pass 90 degree inner and outer corners. In industrial environments this means transitions from horizontal to vertical pipes and even movement upside-down is possible. Practical examples are interconnected pipes like t-joints or flanged connections. Furthermore this technology enables to drive directly into confined spaces from an accessible man-way.



Integrated Control Station - ICS II

To operate a robotic inspection system in an industrial environment it is crucial to have a reliable control station. With the second generation of Integrated Control Station - ICS II - the operator has the all-one-one tool at his hand. It comes in a rugged hardshell case (Pelicase®). All embedded components, as the 21.5" touchscreen, high performance PC or Joystick are selected according to industrial standards. This means extreme robustness and reliability in harsh environments as well as guaranteed spare parts for 10 years.

Simplicity and ease of operation was key when developing the ICS II. The operator needs to plug one single cable to connect the BIKE platform. Operation by use of the integrated joystick is simple and self explaining.

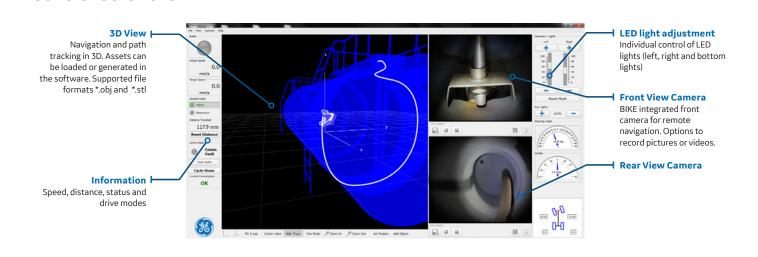


Inspection Rob Integrated Cor IC52

Spec Check

- 48V Control Station (max. 480W)
- Integrated industrial computer (Intel i7-6600U, 8GB RAM, 128GB mSATA)
- Microsoft Windows 10 OS
- Integrated 21.5" touchscreen monitor (Full HD, 1200cd/sqm Ultra High Brightness, Rugged industrial, glove friendly)
- I/O: GBit Ethernet, 2xUSB 2, 2xUSB 3.0, Encoder Out
- Integrated rugged navigation joystick
- Industrial emergency stop system
- Pelicase® fan-less, IP67 (closed) on rollers
- Weight: 21kg (46lbs)
- Power Supply: 110-230 VAC

Control Software



Add-on for close-up inspection - borescope

For surface inspection and measurements, a video borescope probe can be mounted. Modern borescope devices such as GE's Mentor Visual IQ allow for high quality inspection and precise 3D measurements.

The deployment mechanism allows for positioning the probe head right to the location of interest. This enables the operator to access nozzles, joints, welds or elbow connections. And because the robot is holding the probe there is no shaking and blurry images. Furthermore, the 3D phase measurement technology delivers exact measurements and accurate 3D views.



The Mentor Visual IQ

Advances in image based 3D measurement are making the video borescope an increasingly powerful tool in the inspector's toolbox. While in the past, inspectors could identify indications and capture images; today's advanced video borescopes allow them to map, measure, and analyze indications in 3D and to share images and data wireless with remote experts. With enhanced precision and accuracy, this new functionality is allowing video inspection to complement, or in some cases, replace other NDT modalities.

Using patented structured-light technology, 3D Phase Measurement enables inspectors to locate, measure and analyze an indication using the same tip optic. The wide field of view and large depth of field allow for measuring with the same tips use d for inspecting, thus eliminating the extra steps required to back out, change the tip and then relocate the indication.

In effect, 3D Phase Measurement provides accurate measurement "on-demand" while saving time and increasing overall inspection productivity. 3D Phase Measurement employs structured light patterns projected from the tip to create a 3D surface scan of the viewing area and can measure all aspects of surface indications.

Spec Check

- Easy to operate using either optically bonded multipoint touchscreen and on-screen keyboard, or ergonomic joystick and hard keys
- Capture crystal clear live video and still images with Adaptive Noise Reduction (ANR) and High Dynamic Range (HDR) still image capture
- Advanced analysis using 3D Phase Measurement (6.1 mm probe) & 3D
- IP65, MIL STD 461F and MIL STD 810G standards
- storage

- High intensity LED light source and advanced processing for improved image brightness
- Interchangeable high resolution 4.0 mm, 6.1 mm and 8.4 mm diameter probes available in multiple lengths to suit a variety of industries and application



Add.On - Ultrasonic Module

An Ultrasonic probe holder module can be mounted in between the front wheels for accurate thickness measurement. The module is actuated remotely by a couplant pump that lowers the Ultrasonic Transducer onto the surface. Additionally, the water is routed to the probe head and acts as couplant for the ultrasonic transmission.

The standard transducer is a dual element pitch-catch probe. It creates a V-shaped sound path in the test material where one element acts as sender and the second as receiver. This improves near surface resolution and is therefore ideal for remaining wall thickness measurements. Also on curved or rough surfaces this technique delivers good results.


The advantage of the modular design is that any available thickness measurement can be used. An operator does not need additional training nor does an existing procedure have to be updated.

The UT module gives an inspector the ability to perform a thickness measurement in remote location using his existing procedure & equipment. To put it simple: It becomes an arm extension for inspectors performing UT measurements.



Spec Check

- 10mm zero degree dual element
- Available in 5 Mhz or 10Mhz
- Lemo 00 Connector



Remote Navigation

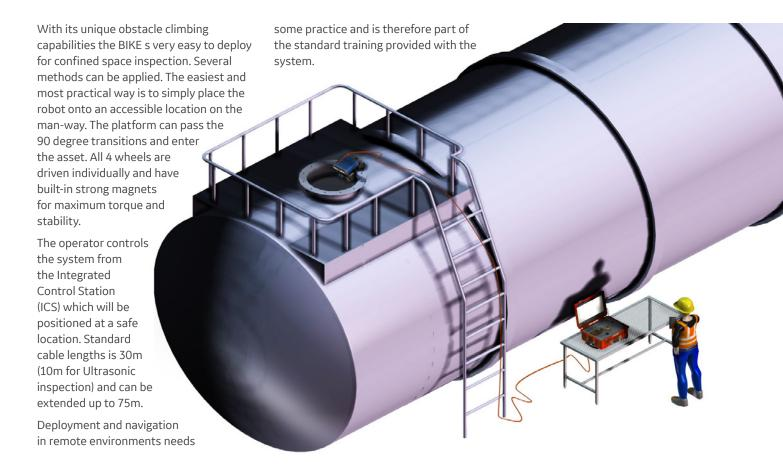


To safely navigate to the points of interest the BIKE is equipped with several navigation aids. Internal IMUs (Inertia Measurement Unit) constantly sense the pose of the robot in the 3-dimensional space. Furthermore, internal encoders deliver information about wheel rotation. All sensor data is processed by the control software and displayed live in a 3D model.

To give the operator an even more precise indication of his position and path the control software allows to load 3D CAD models of the inspected asset. This leads to a great user experience and confidence in the inspection.



Setup & Deployment



Part List & Options

To navigate the BIKE platform in remote environments it is equipped with miniature cameras in the front and back of the platform. High resolution miniature SuperFisheye ™ Lenses provide a field of

view (FOV) of greater than 180 degrees.

The cameras are embedded in the specially designed LED light boards. Lights are individually adjustable left and right to enable shadowing techniques for

professional inspections. This, combined with the hybrid glass - plastic design of the lense makes it ideal for low-light applications.

Front View Camera

High resolution miniature SuperFisheye ™ Lenses provide a field of view (FOV) of greater than 180 degrees.

Power LED bar H

16 LED lights with > 2000lm left and right adjustable individually

Ultrasonic Module I

Remote actuated twin crystal ultrasonic probe for wall thickness measurement





Rear View Camera

High resolution miniature camera and 8 LED lights (>1000lm)

Connection Module

48V and GigaBit Ethernet to extend functionality (cameras, Inspection Device, ...)

Ultrasonic Connection

2 Lemo 00 and water supply are connected to the rear of

Wheel Options

Standard |

Knurled wheels for maximum traction and magnetic force





Visual Inspection

- Camera holder

Adjustable holder for inspection cameras, can be mounted on top or side





Borescope holder

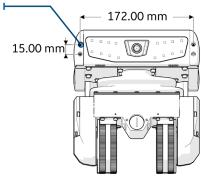
Adjustable holder for borescopes probes up to 9.6 m (0.38") diameter. Angle and position fully adjustable.

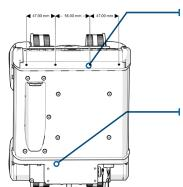
Bring your own device

Front mounting I

Four mounting points available on front face of the BIKE. Can be used to mount additional cameras, borescope probes, laser guides or simply bumpers (included)

screws: **4x M3 / 6mm** weight: **max 1kg**





Top front mounting

Four mounting points available on top front of the BIKE.

screws: 4x M4 / 6.5mm

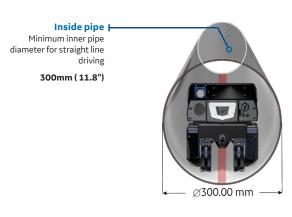
weight: max 2kg

Additional top mounting

Contact technical support for weight distribution and center of gravity.

weight: up to 10kg

Dimensions & Capabilities

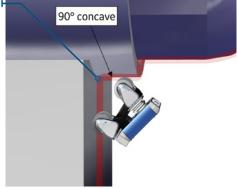


Outside pipe F Minimum pipe outer diameter for straight line driving

400mm (15.7")



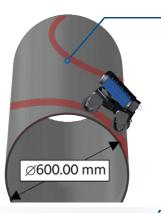
Concave corners |
Ability to climb inner steps
and corners up to 90°





Inside pipe
Full maneuverability
inside pipe with minimum
diameter

400mm (15.7")



Outside pipe
Full maneuverability on pipe
outside diameter minimum

6000mm (22.6")



Ability to climb outer steps and corners up to 90°

Enables the platform to enter man-ways from the flange

Technical Specification

BIKE Basic platform (borescope / probe module not mounted)

Dimensions	Length Width Height	247mm (9.72") 190mm (7.48") 217mm (8.54")
Weight	w/o cables & cwater hoses	9.6kg (21.2lb)
Speed	fully adjustable	-100mm/s 100mm/s (-3.93"/s 3.93"/s)
Payload	on clean ferromagnetic surfaces overhead	10kg (22lb) 5kg (11lb)
Drives	4 integrated drive units with 48V brushless DC motors (Maxon)	
Power Supply	48V via umbilical cable from Integrated Control Station	
Protection class	cables plugged	IP65
Motor Controller	integrated Inspection Robotics motor controller	
Communication	GigaBit Ethernet with power over ethernet	
Cable length	ICS to robot standard version	30m (longer on request)
	ICS to robot (with UT module, incl. couplant)	10m (longer on request)

ICS II Integrated Control Station

Dimensions	Length Width Height	560mm (22.01") 455mm (17.93") 265mm (10.43")	
Weight	incl. cables & joystick	21kg (46lb)	
Protection class	box closed	IP67	
Power	110V 230V AC	480W	
Computer	Intel i7-6600U, 8GB RAM, 128GB mSATA, rugged industrial, Windows 10		
Screen		21.5" touchscreen, Full HD, 1200cd/sqm Ultra High Brightness, rugged industrial, glove friendly	
I/O	1GBit Ethernet port, 2xUS	1GBit Ethernet port, 2xUSB 2, 2xUSB 3.0, Encoder Out	

Development support

No matter if you want to use your existing Inspection cameras or go for a new fully integrated inspection system. The BIKE platform is the perfect carrier platform

for hard to reach areas. This gives you the opportunity to continue to use existing inspection devices and provides a crucial advantage for future inspections. Our

engineering & development team will support you to adapt and tailor the system for the application you need.



GE Inspection Robotics Ltd a joint venture of the General Electric Company and the Swiss Federal Institute of Technology. The GE brand, logo and Lumination are trademarks of the General Electric Company. © 2016 GE Inspection Robotics Ltd. Information provided is subject to change without notice. All values are design or typical values when measured under laboratory conditions.